
QUADRATUBE

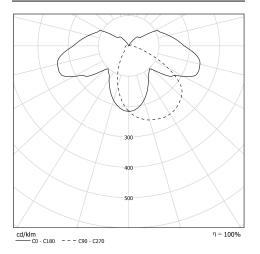


70200006 QT W-L GRDI CB 700 MP-827 RB Serie L, wall lamp W4



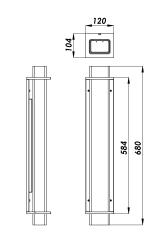
Description

- QUADRATUBE collection (design Jean Michel Wilmotte)
- W4 (Serie L) wall light with inclined slats
- made of brushed copper anodised aluminium
- Borosilicate glass body with a rectangular 86 x 57 mm section
- Frosted polycarbonate end cap
- Black (RAL 9005) lacquered metal fixing structure
- Wall-mounted gear tray attachment (screws not supplied)



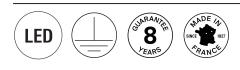
Light specifications and controlling

- High-efficiency removable LED modules (IRC>80, 3 SDCM)
- Luminous flux: 1400 lm
- Colour temperature: 2700 K
- Specific satin-finish primary diffuser optic
- · Visual comfort thanks to a louvre with inclined slats
- Driver with constant current output, dimmable by Bluetooth Casambi



Installation and maintenance

- Total length: 680 mm
- Total width: 120 mm
- Connection to 3x2.5mm² automatic terminal block
- Perform driver maintenance by loosening the 4 screws in the fixing structure
- Removable LED modules and driver



CE

Characteristics

- Warranty: 8 years
- 70,000h L80/B10 at 35°
- Operating temperature: 0°C +35°C
- Imperviousness: IP20, for indoor use
- Class I
- Power supply: 220-240 V 50/60 Hz
- Power consumption: 20 W

- Power factor > 0,95
- THD: 10 %
- Photobiological hazard: Group 1
- Number of luminaires on automat type B16: 24 pcs
- Fire resistance: 960 °C
- Weight: 3,35 kg
- Designed and made in France